ASSESSMENT OF NIGERIAN BANKING SERVICE QUALITY AND INFORMATION AND COMMUNICATION TECHNOLOGY (ICT) USAGE

^{1*}Akanbi, Taibat Adenike,
²Tella A. R.,
³Sanusi, Fasilat Aramide
And
⁴Ademola, Abimbola Oluwaseyi
^{1,3,4}Department of Accounting,
Ladoke Akintola University of Technology
P. M. B. 4000, Ogbomoso, Oyo State, Nigeria.

²Department of Business Administration Osun State University, Osogbo, Osun State.

*Corresponding author: taakanbi@lautech.edu.ng

Abstract

Globally, banking operations rely heavily on ICT usage, so the need to investigate the nexus between service quality and ICT usage is germane. Thus, this study engaged the SERVQUAL model in assessing ICT usage and bank service quality among the commercial banks located in Ladoke Akintola University of Technology, Ogbomoso. Nigeria. Three hundred students were sampled purposively. The questionnaire was administered through an online survey. The hypothesis of the study is to find out if there is a significant relationship between service quality and ICT usage by the selected bank. Exploratory Factor Analysis (EFA) was used to validate the research instrument while the hypothesis of the study was tested with Confirmatory Factor Analysis (CFA) using AMOS 26. The result showed that there is a significant relationship between; ICT usage and tangibility (β =.486, t=21.519); ICT usage and reliability (β =.116, t=9.684); ICT usage and Responsiveness (β =-.255, t=16.948); ICT usage and assurance (β =.097, t=7.232); ICT usage and empathy (β =.175, t=-17.455). The study concluded that ICT usage in the selected banks has a significant effect on the banks' service quality. This study adds to the understanding of ICT usage in the services sector in general and the banking sector in particular. It is recommended that investment in ICT should be a priority for services organization such as the banking industry, as the impact in improving their service quality is tremendous.

Key Words: Service quality, ICT, ICT Usage, SERVSQUAL, EFA, CFA

1. Introduction

Economic development is dependent on the country's financial system, which is dependent on the activities of financial institutions. Banking operations are reliant on technological adaptations in terms of information and communication (ICT). As a result, both developed and developing countries around the world, the banking industry in all of its activities and operations, are expressing an increased interest in using and adopting ICT advancements. Banks use ICT to increase the efficiency and quality of customer services, streamline business processes, and

improve managerial decision-making and collaboration. This improves their competitiveness in fast-shifting markets. Customers are at the center of a highly

competitive business world created by environmental, organizational, and technological factors. Moreover, these variables are subject to rapid and sometimes unpredictably changing conditions. As a result, any company's success is dependent on retaining loyal customers, increasing productivity, lowering costs, expanding market share. The ICT is a critical enabler in addressing these issues because the rate of change and the level of uncertainty in today's competitive environment are increasing geometrically.

Over the years, the banking business in Nigeria has seen amazing changes and development in its information and communication technology. The introduction of Automated Teller Machines (ATMs), internet banking, and phone banking are examples of such advancements (Mukund, Suresh & Arvind, 2015). ICT usage in Nigeria has substantially improved, notably in the banking business, but it may not be as high as in industrialized countries (Adeyemi, 2006). Banks are heavily investing in acquiring Information and Communication Technology (ICT) competence. They spend a lot of money in foreign currency on hardware, software, and soft skills, as well as the money needed to train, maintain, and retain staff and groups of knowledge workers for better service quality.

Service quality is described as a vital determinant for organizations seeking to boost their competitiveness and develop a competitive advantage (Rod et al., 2009). According to previous research, the concept of service quality is complex due to three different service features, namely intangibility, heterogeneity, and the inseparability of production and consumption (Zeithaml, et. al., 1986; Parasuraman et al, 1985 & Putit, 2011). According to Mukund, Suresh & Arvind, (2015), service quality is concerned with meeting customers' needs through examining "perceived quality" to better understand customers. Gronroos (1984) and Parasuraman et al. (1985), on the other hand, defined perceived quality of service as the difference between consumers' expectations and their perceptions of the actual service received. Oliver (1977) posits that service quality perceptions were more concerned with cognitive reactions and evaluations of specific features, whereas perceived pleasure was more concerned with comprehensive, emotive, and emotional reactions. As a result, customers assess service quality using their criteria, such as previous experience or personal expectations. Furthermore, Chowdhary and Prakash, (2007) asserted that service quality is determined by each customer's perception of performance rather than by service providers. Moreso, in business settings, service quality has become an important factor in differentiating products and services from that of competitors (Okocha et. al., 2021). However, the service quality phenomenon applies to all organizations aspiring to meet a certain goal. Therefore, service industry like banking requires different innovations in their service to customers to satisfy them. Also, banks are improving their information technology to gain a competitive advantage over their competitors, improve customer service quality, and facilitate client care. However, do banks use ICT to provide and improve quality customer service? The academic world has struggled to find a satisfying answer to this topic. As a result, this study focuses on the relationship between Bank service quality and ICT usage.

2. Literature Review

2.1 Information and Communication Technology (ICT) in Banking Industry

Information Technology (IT) means using computers, software, telecommunications, automated teller machines, debit cards and the likes to automate controls, processes, and information generation (Yasuharu, 2003). It is a broad phrase and implies the application of electronic technology to fulfil a company's information needs at all levels. Communication technology is defined as the physical devices and software used to link different computer hardware components and transmit data from one physical

location to another (Laudon and Laudon, 2001). Some of the ICT products used in the banking industry include Automated Teller Machines, Smart Cards, Electronic Data Interchange, MICR, Telephone Banking, Electronic Funds Transfer, and Electronic Home and Office Banking. Defining ICT versus IT is not easy. In brief, IT and ICT are the equipment, programs, and systems through which you get, store, and display information.

However, Irechwku (2000) states that some banking services that have been transformed by the use of ICT include opening of accounts, client mandate, and transaction processing and recording. It has given self-service facilities (automated customer service devices) to various potential clients, allowing them to open their accounts directly online. It allows clients to invalidate their account numbers and receive instructions in regard to when and where to obtain checkbooks, credit, and debit cards. It refers to the physical devices and software that link various computer hardware components and transmit information from one physical point to another (Laudon and Laudon; 2001).

2.2 Service Quality and Banking Industry

Service quality has emerged as a significant component of modern marketing. In addition, it determines market share profit, customer satisfaction, and customer loyalty (Al-Hawary and Al-Menhaly, 2016; Alshurideh et al., 2017). Consequently, the sustainability and survival of banks in the market rest on their capacity to respond to demand change and relate with their output (Al-Hawary & Al-Hamwan, 2017). Customers' needs and wishes are formed by their social, economic, and civic conditions, so the survival and prosperity of banks relies on their capability to provide the services that will satisfy their customers' growing and evolving wants. Therefore, in survival, the organizations, especially the banking industry, always search for effective ways of countering the external changes and they improve their effectiveness through the activating of their services and developing of new services. With increasing customers' needs, wishes and expectations of service and bank's capacity to meet these needs, desires and expectations, service quality offered by a bank becomes more important. This leads to quality not being seen as only adhering to technical specifications (Abbad and Al-Hawary, 2014). It has rather considered the needs and demand of service to the clients, instead.

2.3 Service Quality Dimension

One of these notable measures of service quality, the SERVQUAL model posited by Parasuraman, Zeithaml, and Berry (1986). Thus, the goal of this study is to identify service quality dimensions that

could be used to quantify customer satisfaction and to assess the effect of service quality dimensions (tangibles, responsiveness, empathy, assurance, reliability) on customer satisfaction from angle of:

2.3.1 Tangibles

According to Parasuraman et al. (1985), Parasuraman et al. (1988), and Parasuraman et al. (1989), tangibles are physical amenities (equipment, personnel, and communications resources). A tangible copy of service will be used as a tool to evaluate its quality. Tangibles mean the physical objects, equipment, devices and machines necessary to provide the service, as well as illustrations of the services like statements, debit/credit cards, transaction speed, and efficacy. These intangibles include external appearance, bank counters, overdraft facilities, business hours and speed and efficiency.

2.3.2 Responsiveness

Passionate employees' responsiveness has been characterized as informing clients when to expect items, lavishing them with undivided attention, encouraging services and responding upon their demands according to Parasuraman et al (1994). The third dimension of SERVQUAL was responsiveness. Readiness of employees to offer the desired service at any time without any issue influences customer's satisfaction (Lau et al., 2013).

2.3.3 Empathy

The organization providing services need to ensure that the customers believe that they matter to them. Empathy involves consideration, attention to the client, and service delivery (Parasuraman et al., 1994). Empathy starts with making the customer feel unique and special. Parasuraman et al. (1994). Quantitative research has shown service quality archetypes of charity, safety, trustworthiness, and contact to extend empathy. Potluri et al. (2016) state that empathy is caring and devotion to customers, especially when providing services.

2.3.4 Assurance

Various assurance factors have been identified, including employees' civility, knowledge, and ability to apportion assurance and trust to customers (Parasuraman et al. (1994)). However, there are different perspectives regarding the significance of assurance as a service quality aspect. Gronroos (1988) considers it the first service quality dimension, while Parasuraman et al. (1994) put it at number four. Observing and eavesdropping on consumers who speak their language, no matter their educational level, age, or nationality, assures. Parasuraman et al. (1994) defines assurance as employee attitudes, employee behaviors, and employees' ability to deliver approachable, trustworthy, well-mannered, and reliable services. According to Pakurár et al. (2019), banking customer satisfaction relates to assurance component.

2.3.5 Reliability

Parasuraman et al. (1985), Parasuraman et al. (1988), and Parasuraman et al. (1994) argue that reliability is a core support for the organizations' ability to execute a service correctly the first In addition, businesses fail to fulfill promises and focus on results. Dependability is the highest ranked attribute of the SERVQUAL service quality measurement. Dependability was considered a critical element of the prototype service quality dimensions according to Lam (2002). As per Baumann et al. (2017), reliability measures how much confidence customers can have for the service of the corporate entity.

2.4 Conceptual Framework

Most of the available literature covers service quality and customer satisfaction or loyalty. However, the service of the banking sector is inseparable from technology innovations. Therefore, this study looks at the relationship between bank service quality which is measured with an endogenous variable i.e. tangibility, reliability, responsiveness, assurance, and empathy. The exogenous variables are different ICT devices adopted by the bank such as Automated Teller Machine (ATM), internet bank, and phone banking services. The pathways diagram for the study is presented in figure 1.

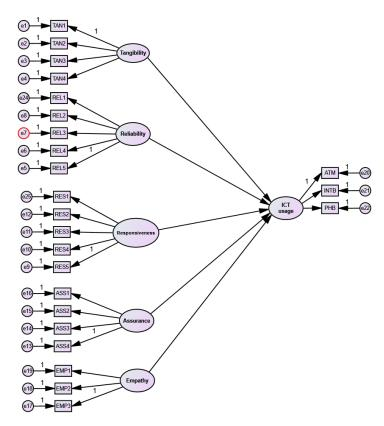


Figure 1: Conceptual Framework

Source: Author's compilation using AMOS 26

3. Research Method

The study was carried out among the students of Ladoke Akintola University of Technology (LAUTECH), Ogbomoso. The University is a Technology school and operate a full electronic payment system for student levies, thus, that justify the choice of the university. The university has 30,000 students and six functioning commercial banks (Wikipedia, 2021). Therefore, the population of the study is 30,000. Yamane formula was used to determine the sample size of 395. As revealed in equation (1). An online survey was used in the study while Google form was used for a structured questionnaire. The questionnaire was sent to the selected students via email newsletter randomly. The study was conducted in December 2021 when all students in the University were conducting their exams. ICT was measured with the usage of Automated Teller Machine (ATM), internet banking, and phone banking while Service quality was measured with five service quality dimensions i.e. Tangibility, Reliability, Responsiveness, assurance, and empathy. Confirmatory Factor Analysis (CFA) was used to test the hypothesis of the study. See Appendix I for the grid matrix of the questionnaire.

$$n = \frac{N}{1 + N(e)2} \tag{1}$$

where: N = total population, n = sample size and <math>e = error allowed

$$n = \frac{30000}{1 + 30000(0.05)2}$$
$$n = \frac{30000}{76} = 394.7 \approx 395$$

4. Results and Discussion

4.1 Reliability and Validity of the Research Instruments

Cronbach alpha coefficients were used to test the internal consistency of a given questionnaire. This way, the scales were made as reliable as 0.70 by removing internally inconsistent items sequentially (Sekaran and Bougie, 2010). Table 1 shows that the Cronbach coefficient alphas for all items are above 0.70. This implies that the measurement instruments were reasonably dependable.

Table 1: Research Instrument Reliability

S/N	Instrument	No. of Items	Cronbach Alpha coefficient
1	Service Quality:		
	Tangibility	4	.864
	Reliability	5	.958
	Responsiveness	5	.935
	Assurance	4	.969
	Empathy	3	.986
2	ICT Usage	3	.941

Source: Field survey (2022)

EFA was also used to evaluate the construct and discriminant validity via principal component analysis with oblique rotation to summarize the factor loadings (Browne, 01). The factor loading of 0.4 was used in the study according to Hair et al., (2006) in order to build a well-defined structure. Table 1b (Appendix) details the validity of the research instrument. The validity loading value was 0.3932 indicating that all items were valid, and they fulfilled the validity and reliability criteria scale of the instrument (Supriyanto et. al.,2021).

4.2 Hypothesis Testing

H₀₁: Relationship between Service Quality and ICT Usage by the selected Bank

The study's null hypothesis is that "There is no significant relationship between bank service quality and ICT usage". According to Wheaton et. al., (1977) if chi-square/df <5, then H0 is not rejected. This study model is X2 = 6990.743/248 =28.1>5. Therefore, H₀ is rejected and ICT usage is correlated to service quality. Other parameters used for checking model goodness of fit include CFI (Comparative Fit Index), TLI (Tucker-Lewis Index), PCFI (Parsimony Comparative Fit Index), and RMSEA (Root Mean Square of Error Approximation). On the other hand, the model would still be considered appropriate if H0 is rejected as chi-square/df indicated. These are the criteria for closing each index in Table 2.

Table 2: Criteria for data interpretation

Index	Criteria	Conclusion for the study	Reference(s)		
CFI	0-1	0.580 (good fit)	McDonald & Marsh, (1990);		
			Supriyanto et al., (2021)		
TLI	0-1	0.533 (good fit)	Bentler & Bonett, (1980);		
			Supriyanto et al., (2021)		
PCFI	>0.06	0.522 (poor to good fit)	James <i>et al.</i> , (1982); Supriyanto <i>et al.</i> , (2021)		
RMSEA	$0.05 \ge RMSEA \le 0.08$	0.279(poor to good fit)	Browne & Cudeck, (1993); Supriyanto et al., (2021)		

Source: Author compilation (2022)

4.2.1 Final model with measurement error

The final model of the relationship between service quality and ICT usage by the selected bank is in Figure 2. Considering the pathway model, it is known that the value on the path of tangibility to ICT usage is 0.46; the value on the path of reliability to ICT usage is 0.12; the value on the path of responsiveness to ICT usage is -0.25; the value on the path of assurance to ICT usage is 0.10 and the value on the path of empathy to ICT usage is -0.18.

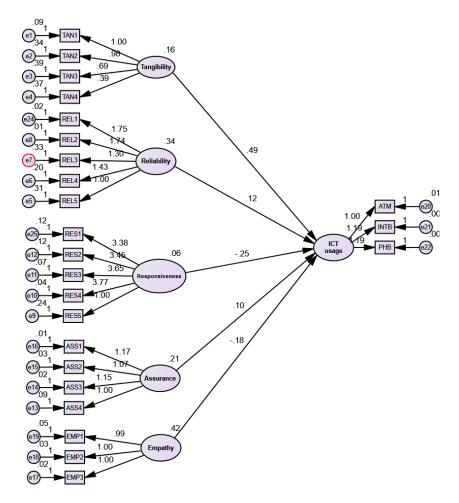


Figure 2: Final model for the relationship between Service Quality and ICT Usage with measurement error.

Source: Author's compilation using AMOS 26

Furthermore, the regression weights for the model are presented in table 4. The *** indicated that the estimate is significantly below the 0.01 level of significance. The result showed that there is a significant

relationship between ICT usage and tangibility (β =.486, t=21.519); there is a significant relationship between ICT usage and reliability (β =.116, t=9.684); there is a significant relationship between ICT usage and Responsiveness (β =-.255, t=16.948); there is a significant relationship between ICT usage and assurance (β =.097, t=7.232); there is a significant relationship between ICT usage and empathy (β =.175, t=-17.455). Therefore, the hypothesis of the study that stated that there is no significant relationship between Service Quality and ICT usage by the selected bank was rejected while the alternative was accepted.

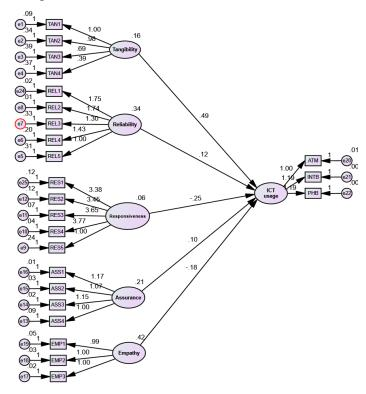
Table 3: Regression weights for the model

		Estimate S.E.		C.R.	P	Label
ICT_usage <	Tangibility	.486	.023	21.519	***	Significant
ICT_usage <	Reliability	.116	.012	9.684	***	Significant
ICT_usage <	Responsiveness	255	.037	-6.948	***	Significant
ICT_usage <	Assurance	.097	.013	7.232	***	Significant
ICT_usage <	Empathy	175	.010	-17.455	***	Significant

Source: Author's compilation using AMOS 26

4.3 Discussion of Findings

From the analysis of the study, it was revealed that bank service quality from the adopted five dimensions of SERVQUAL model i.e. tangibility, reliability, responsiveness, assurance, and empathy has a significant effect on ICT usage. The previous study focused on service quality from the angle of either customer satisfaction or customer loyalty (Binsar Kristian & Panjaitan, 2014; Harazneh et al., 2020; Yee et al., 2010; Gronroos, 1988; Chowdary and Prakash, 2007; Lam, 2002; Lau, et. al., 2013; Mukund, et. al., 2015; Emmanuel, et al., 2019; Tenkorang, 2016; Xesfingi & Vozikis, 2017; Asnawi et al., 2019; Jiang & Zhang, 2016; Meesala & Paul, 2018; Kasiri, Guan Cheng, Sambasivan, & Sidin, 2017; Lien, Cao, & Zhou, 2017; Priporas, Stylos, Vedanthachari, &



Santiwatana, 2017; Paul et al., 2016; Paul et al., 2016; Hussain et al 2015; Li et al., 2015; Izogo & Ogba, 2015; Krishnamurthy et al 2014; Kasiri *et al.* 2017; Kassim and Asiah Abdullah 2010), however, this study considered the investment of banks in ICT innovation and its impact on their service quality.

5.1 Conclusion and Recommendations

The study concluded that ICT usage in the selected banks has a positive and significant effect on the banks' service quality in terms of dimensions, such as tangibility, reliability, responsiveness, assurance, and empathy. This study adds to the understanding of ICT usage in the services sector in general and the banking sector in particular. Thus, service professionals, academics, consulting firms, management teams, and quality experts who want to improve overall service quality will benefit from the finding of this study. It is recommended that investment in ICT should be a priority for services organization such as the banking industry, as the impact in improving their service quality is tremendous. Secondly, because ICT innovation is widely spreading across all sectors, thus, study like this should be considered in other service sectors like the manufacturing and construction sector using structure equation modeling tools.

- Abdullah, S. (2002) Measuring Customer Satisfaction for Business Services Quality to Islamic Financial Institutions in Kuwait, Unpublished Master Thesis, Faculty of Commerce, Ain Shams University, Egypt.
- Adeyemi, S.B. (2006). "Impact of Accounting Standards on Financial Reporting in Nigeria", Unpublished PhD Thesis, University of Lagos
- Al-Hawary, S.I.S, & Al-Hamwan, A.M. (2017) 'Environmental analysis and its impact on the competitive capabilities of the commercial banks operating in Jordan', *International Journal of Academic Research in Accounting, Finance and Management Sciences*, 7(1) 277–290.
- Al-Hawary, S.I.S. & Al-Menhaly, S.M. (2016) 'The quality of e-government services and its role on achieving beneficiaries satisfaction', *Global Journal of Management and Business Research: A Administration and Management*, 1 (11) 1–11.
- Alshurideh, M.T., Al-Hawary, S.I.S., Batayneh, A.M.I., Mohammad A.I.& Alkurdi, B. (2017) 'The impact of Islamic Banks' service quality perception on Jordanian customers loyalty', *Journal of Management Research*, 9 (2) 139–159.
- Asnawi, A. A., Awang, Z., Afthanorhan, A., Mohamad, M., & Karim, F. (2019). The influence of hospital image and service quality on patients' satisfaction and loyalty. *Management Science Letters*, 911–920. https://doi.org/10.5267/j.msl.2019.2.01
- Baumann, C., Hoadley, S., Hamin, H., & Nugraha, A. (2017). Competitiveness vis-à-vis service quality as drivers of customer loyalty mediated by perceptions of regulation and stability in steady and volatile markets. *Journal of Retailing and Consumer Services*, 36, 62-74
- Bentler, P. M., & Bonett, D. G. (1980). Significance tests and goodness of fit in the analysis of covariance structures. *Psychological Bulletin*, 88(3), 588–606.
- Browne, M. W., & Cudeck, R. (1993). Alternative ways of assessing model fit. Bollen KA, Long JS, eds. Testing structural equation models. Sociological Methods & Research, SAGE Publications Inc. 136–162.
- Chowdary, N. & Prakash, M. (2007), "Prioritizing Service Quality and Dimension", *Journal of Managing Service Quality*. 17(5), 493-509
- Emmanuel, B. B., Wang, W. B., Isaac, K. J. A., & Laura, S. B., (2019). Impact of Service Quality on Customer Satisfaction in Ghana hospitals: A PLS-SEM Approach. *Canadian Journal of Applied Science and Technology*, 7(3), 503-511.
- Gronroos, C. (1988). Service quality: The six criteria of good perceived service. *Review of Business*, 9(3), 10-13.
- Hussain, R., Al Nasser, A., & Hussain, Y. K. (2015). Service quality and customer satisfaction of a UAE-based airline: An empirical investigation. *Journal of Air Transport Management*. https://doi.org/10.1016/j.jairtraman.2014.10.001
- Irechukwu, G., (2000) Enhancing the Performance of Banking Operations Through Appropriate Information Technology, In: Information Technology in Nigerian Banking Industry, Spectrum Books, Ibadan, pp63-78.
- Izogo, E. E., & Ogba, I. E. (2015). Service quality, customer satisfaction and loyalty in automobile repair services sector. *International Journal of Quality and Reliability Management*. https://doi.org/10.1108/IJQRM-05-2013-0075
- James, L. R., Mulaik, S. A., & Brett, J. M. (1982). *Causal analysis: Assumptions, models, dan data*. SAGE Publications. https://www.scholars.northwestern.edu/en/publica tions/causal-analysis-assumptions-models-and-data

- Kasiri, L. A., Guan Cheng, K. T., Sambasivan, M., & Sidin, S. M. (2017). Integration of standardization and customization: Impact on service quality, customer satisfaction, and loyalty. *Journal of Retailing and Consumer Services*, 35, 91–97. Retrieved from http://www.sciencedirect.com/science/article/pii/S0969698916302417
- Kassim, N., & Asiah Abdullah, nor. (2010). The effect of perceived service quality dimensions on customer satisfaction, trust, and loyalty in e-commerce settings: A cross cultural analysis. *Asia Pacific Journal of Marketing and Logistics*. https://doi.org/10.1108/13555851011062269
- Khalifa, K. (2000). *Building Strong Management and Responding to Change*. Banking Institutions in Developing Markets,1(2)
- Krishnamurthy, R., B, D. T. M., Siva Kumar, M. A. K., & Sellamuthu, D. P. (2014). Influence of service quality on customer satisfaction: application of servqual model. *International Journal of Business and Management*. https://doi.org/10.5539/ijbm.v5n4p117
- Lam, T. K. (2002). Making sense of SERVQUAL's dimensions to the Chinese customers in Macau. *Journal of Market-Focused Management*, 5(1), 43-58.
- Lau, M. M., Cheung, R., Lam, A. Y., & Chu, Y. T. (2013). Measuring service quality in the banking industry: a Hong Kong based study. *Contemporary Management Research*, 9(3), 263-282.
- Laudon, D.P.& Laudon, J.P. (2001): Management Information Systems: Organisation and Technology in the Network Enterprises, 4th ed. Prentice Hall International in. U.S.
- Li, M., Lowrie, D. B., Huang, C. Y., Lu, X. C., Zhu, Y. C., Wu, X. H., ...& Lu, H. Z. (2015). Evaluating patients' perception of service quality at hospitals in nine Chinese cities by use of the ServQual scale. *Asian Pacific Journal of Tropical Biomedicine*, 5(6), 497–504. https://doi.org/10.1016/j.apjtb.2015.02.003
- McDonald, R., & Marsh, H. W. (1990). Choosing a multivariate model: Noncentrality and goodness of fit. *Psychological Bulletin*, 107(2), 247–255
- Mukund, J. M., Suresh, N. N. & Arvind, P. P. (2015). A Study of Various ICT Services and Its Impact on Banks Performance and Customer Satisfaction. e International Interdisciplinary Research Journal. 5(1), 189-192.
- Okocha, R. E., Agina, E. K., & Ojiula, U. B. (2021). Service quality, customer satisfaction and behavioural intentions: application of lodging quality index model on hotels in South East, Nigeria. *British Journal of Marketing Studies*. 9(4), 18-35.
- Oliver, R. (1997), "Satisfaction: A behavioural perspective on the consumer." McGraw Hill.
- Pakurár, M., Haddad, H., Nagy, J., Popp, J., & Oláh, J. (2019). The service quality dimensions that affect customer satisfaction in the Jordanian banking sector. *Sustainability*, 11(4), 1113. https://doi.org/10.3390/su11041113
- Parasuraman, A., Berry, L. L., & Zeithaml, V. A. (1991). Understanding customer expectations of service. *Sloan Management Review*, 32(3), 39-48.
- Parasuraman, A., Zeithaml, V. A., & Berry, L. L. (1985). A conceptual model of service quality and its implications for future research. *Journal of Marketing*, 49(4), 41-50.
- Parasuraman, A., Zeithaml, V. A., & Berry, L. L. (1988). Servqual: A multiple-item scale for measuring consumer perceptions of service quality. *Journal of Retailing*, 64(1), 12-40.
- Parasuraman, A., Zeithaml, V. A., & Berry, L. L. (1994). Reassessment of expectations as a comparison standard in measuring service quality: implications for further research. *Journal of Marketing*, 58(1), 111-124.Paul, J., Mittal, A., & Srivastav, G. (2016). Impact of service

- quality on customer satisfaction in private and public sector banks. *International Journal of Bank Marketing*. https://doi.org/10.1108/IJBM-03- 2015-0030.
- Potluri, R. M., Angati, S. R., & Narayana, M. S. (2016). A structural compendium on service quality and customer satisfaction: A survey of banks in India. *Journal of Transnational Management*, 21(1), 12-28.
- Priporas, C. V., Stylos, N., Vedanthachari, L. N., & Santiwatana, P. (2017). Service quality, satisfaction, and customer loyalty in Airbnb accommodation in Thailand. *International Journal of Tourism Research*, 19(6), 693–704. https://doi.org/10.1002/jtr.2141
- Putit, L., Nur Farahlinan Abd Karim, & Zainuddin, N. (2011). Investigating the relationship between service quality and customer satisfaction: An empirical perspective on pharmaceutical healthcare sector. 2011 International Conference on Business, Engineering and Industrial Applications.
- Rod, M. and Ashill, N. J.& Shao, J. (2009), "An Examination of the Relationship between Service Quality Dimensions, Overall Internet Banking Service Quality and Customer Satisfaction", *Journal of Marketing Intelligence & Planting*. 27(1), 13-126.
- Supriyanto, A., Wiyono, B. B., & Burhanuddin, B. (2021). Effects of service quality and customer satisfaction on loyalty of bank customers. *Cogent Business & Management*, 8(1), 1-17.
- Tenkorang, E. Y. (2016). Health provider characteristics and choice of health care facility among ghanaian health seekers. Health Systems and Reform. https://doi.org/10.1080/23288604.2016.1171 282
- Wikipedia, (2021). About Lautech. Retrieved from https://en.wikipedia.org/wiki/Ladoke Akintola University of Technology
- Xesfingi, S., & Vozikis, A. (2017). Health Services Quality and Patient Satisfaction. In Healthcare Ethics and Training (pp. 1172–1182). https://doi.org/10.4018/978-1-5225-2237-9.ch055 Zeithaml, V., Berry, L. & Parasuraman, A. (1996). The behavioral consequences of service

quality. Journal of marketing, 60(2), 31-46.